


FI30-120-RSA

Full Insertion Magstripe Reader

Features

- Reads bank issued credit cards
- RS-232 Interface with watchdog
- · Clear plastic module
- Reads tracks one and two
- Front and rear card detects
- Open slot architecture
- Entry slot illumination
- · Easily customized
- Demo software available

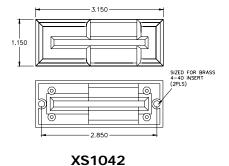


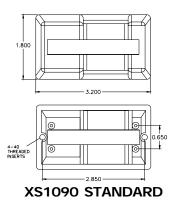
Model FI 30-120-RSA with XS1090 bezel

Specifications

Interface:	RS-232 9600 Baud, 8 Bits, 2 Stop, No Parity		
Read Direction:	Insertion and/or withdrawal		
Tracks:	Both ISO tracks 1 and 2		
Read Speed:	3ips - 45ips		
Card Thickness:	10mils - 45mils		
Connector:	Series 'B' receptical		
Dimensions:	Length: 3.5in. Width: 4.0in. Height: 1.4in. approx.		
MTBF:	Electronics: 100,000 hours Head Life: 500,000 minimum		
Environment:	Operating Temp.: 0°C - 50°C Storage Temp.: -20°C - 70°C		
	Operating Humidity: 8%-95% Storage Humidity: 5% -95%		

Bezel Selection





 $\sqrt{\text{custom bezels and colors available}}$

XS Technology, Inc. 28364 S. Western Ave., #486 Rancho Palos Verdes, CA 90275 866-666-5524 www.xstechnology.net



Model FI 30-120-RSA

Model F130-120-RSA is a full insertion magnetic stripe card reader with a RS-232 interface. The unit is designed to read tracks 1 and 2 of encoded data on bank issued credit and financial cards. The encoded data can be read on insertion, withdrawal, or both. Direct optical front and rear card detects are standard. Mechanical front and rear card detects are available. This card reader is the industry standard for kiosks, vending machines, and gas pumps.

Unique Features

The reader uses an inventive ball and optical combination for front and rear card detects (option). This feature allows the reader to operate normally when translucent cards are used.

The reader's card slot is illuminated with super bright leds for easy identification in dimly lit locations such as casinos, arcades, bars, and night clubs. The reader's leds can be flashed on and off to alert the cardholder.

Open back architecture allows for coins and other unwanted debris to easily be pushed out the rear of the unit.

Pin Assignment

5 Pin	Pin No.	8 Pin
GND	1	GND
RXD	2	+5V
TXD	3	+5V LAMPS
+5V LAMPS	4	-CDR
+5V	5	СТЅ
	6	N/C
	7	RD
	8	TD

Power Requirements

Voltage:	5V DC +/-10%
Current	
Reader:	50mA max.
Lamp:	85mA typ.

Dimensions

